# This time: Fuzzy Logic and Fuzzy Inference

- Why use fuzzy logic?
- Tipping example
- Fuzzy set theory
- Fuzzy inference

### What is fuzzy logic?

- A super set of Boolean logic
- Builds upon <u>fuzzy set theory</u>
- Graded truth. Truth values between True and False. Not everything is either/or, true/false, black/white, on/off etc.
- Grades of membership. Class of tall men, class of far cities, class of expensive things, etc.
- Lotfi Zadeh, UC/Berkely 1965. Introduced FL to model uncertainty in natural language. Tall, far, nice, large, hot, ...
- Reasoning using <u>linguistic terms</u>. Natural to express expert knowledge.

If the weather is cold then wear warm clothing

### Why use fuzzy logic?

#### Pros:

- Conceptually easy to understand w/ "natural" maths
- Tolerant of <u>imprecise data</u>
- Universal approximation: can model arbitrary nonlinear functions
- Intuitive
- Based on linguistic terms
- Convenient way to express expert and common sense knowledge

#### Cons:

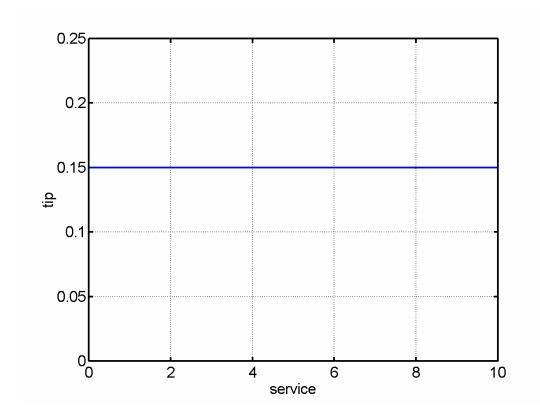
- Not a cure-all
- Crisp/precise models can be more efficient and even convenient
- Other approaches might be formally verified to work

### Tipping example

 The Basic Tipping Problem: Given a number between 0 and 10 that represents the quality of service at a restaurant what should the tip be?

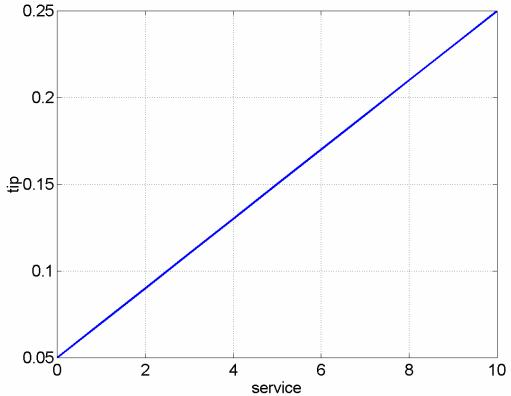
Cultural footnote: An average tip for a meal in the U.S. is 15%, which may vary depending on the quality of the service provided.

• Tip = 15% of total bill



What about quality of service?

• Tip = linearly proportional to service from 5% to 25% tip = 0.20/10\*service+0.05



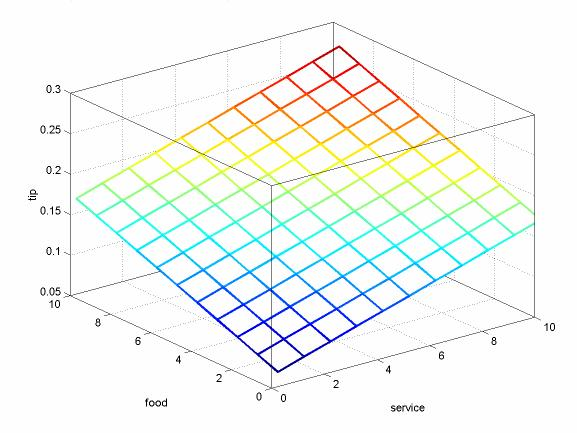
What about quality of the food?

### **Tipping example: Extended**

 The Extended Tipping Problem: Given a number between 0 and 10 that represents the quality of service and the quality of the food, at a restaurant, what should the tip be?

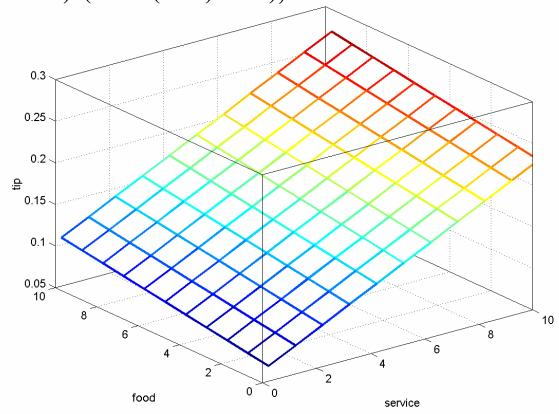
How will this affect our tipping formula?

• Tip = 0.20/20\*(service+food)+0.05



 We want service to be more important than food quality. E.g., 80% for service and 20% for food.

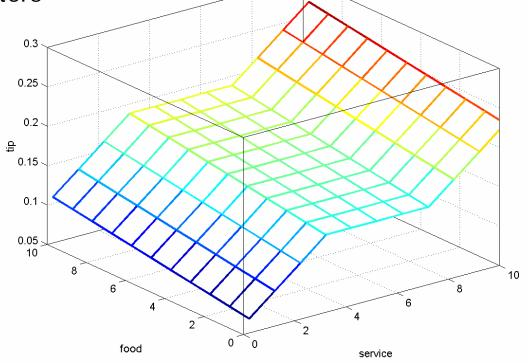
• Tip = servRatio\*(.2/10\*(service)+.05) + servRatio = 80% (1-servRatio)\*(.2/10\*(food)+0.05);



 Seems too linear. Want 15% tip in general and deviation only for exceptionally good or bad service.

#### Nice plot but

- 'Complicated' function
- Not easy to modify
- Not intuitive
- Many hard-coded parameters
- Not easy to understand



### Tipping problem: the fuzzy approach

#### What we want to express is:

- 1. If service is poor then tip is cheap
- 2. If service is good the tip is average
- 3. If service is excellent then tip is generous
- 4. If food is rancid then tip is cheap
- 5. If food is delicious then tip is generous

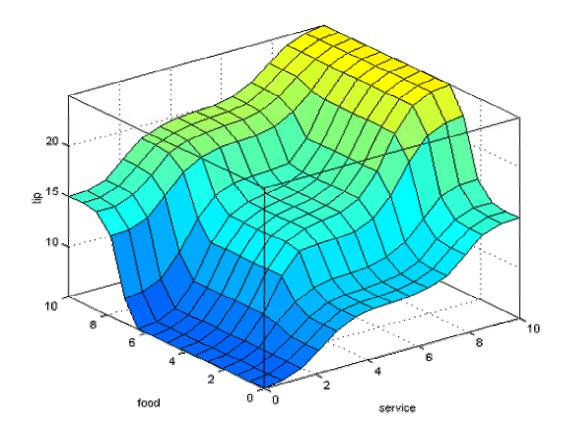
or

- 1. If service is poor or the food is rancid then tip is cheap
- 2. If service is good then tip is average
- 3. If service is excellent or food is delicious then tip is generous

We have just defined the rules for a fuzzy logic system.

# **Tipping problem: fuzzy solution**

Decision function generated using the 3 rules.



### **Tipping problem: fuzzy solution**

- Before we have a fuzzy solution we need to find out
- a) how to define terms such as poor, delicious, cheap, generous etc.
- b) how to combine terms using AND, OR and other connectives
- c) how to combine all the rules into one final output

#### **Fuzzy sets**

- Boolean/Crisp set A is a mapping for the elements of S to the set {0, 1}, i.e., A: S → {0, 1}
- Characteristic function:

$$\mu_{A}(x) = \begin{cases} 1 & \text{if x is an element of set A} \\ 0 & \text{if x is not an element of set A} \end{cases}$$

- Fuzzy set F is a mapping for the elements of S to the interval [0, 1], i.e., F: S → [0, 1]
- Characteristic function:  $0 \le \mu_F(x) \le 1$
- 1 means full membership, 0 means no membership and anything in between, e.g., 0.5 is called **graded membership**

### **Example: Crisp set Tall**

Fuzzy sets and concepts are commonly used in natural language

```
John is tall
Dan is smart
Alex is happy
The class is hot
```

• E.g., the crisp set *Tall* can be defined as {x | height x > 1.8 meters} But what about a person with a height = 1.79 meters? What about 1.78 meters?

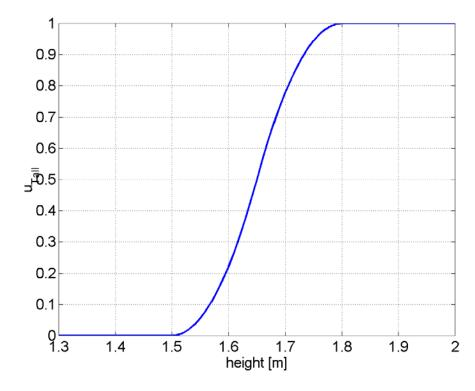
. . .

What about 1.52 meters?

### **Example: Fuzzy set Tall**

 In a fuzzy set a person with a height of 1.8 meters would be considered tall to a high degree
 A person with a height of 1.7 meters would be considered tall to a lesser degree etc.

 The function can change for basketball players, Danes, women, children etc.



# **Membership functions: S-function**

- The S-function can be used to define fuzzy sets
- S(x, a, b, c) =

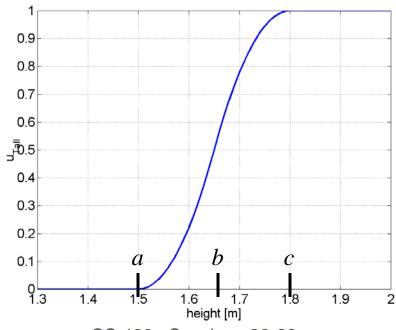
• 0

for  $x \le a$ 

•  $2(x-a/c-a)^2$  for  $a \le x \le b$ 

•  $1 - 2(x - c/c - a)^2$  for  $b \le x \le c$ 

for  $x \ge c$ 



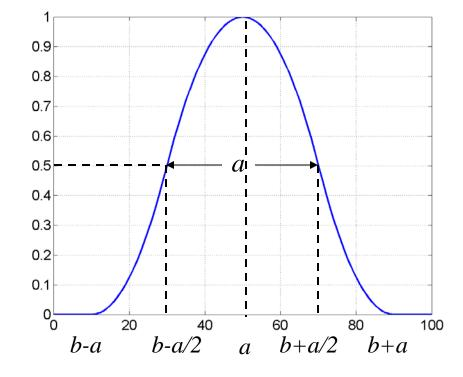
# Membership functions: $\Pi$ -Function

- $\Pi(x, a, b) =$ 
  - S(x, b-a, b-a/2, b)

for  $x \le b$ 

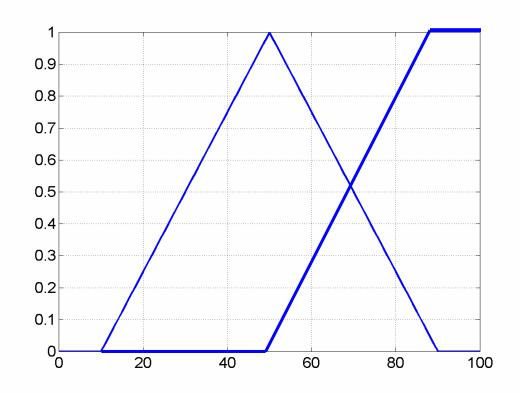
• 1 - S(x, b, b+a/2, a+b) for  $x \ge b$ 

E.g., *close* (to a)



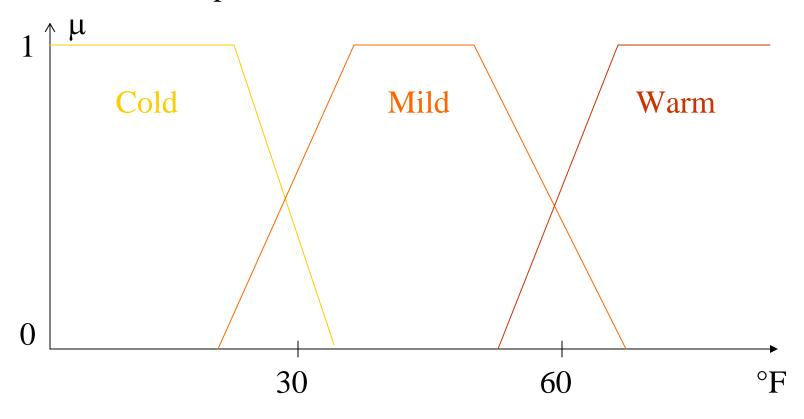
# Simple membership functions

- Piecewise linear: triangular etc.
- Easier to represent and calculate ⇒ saves computation

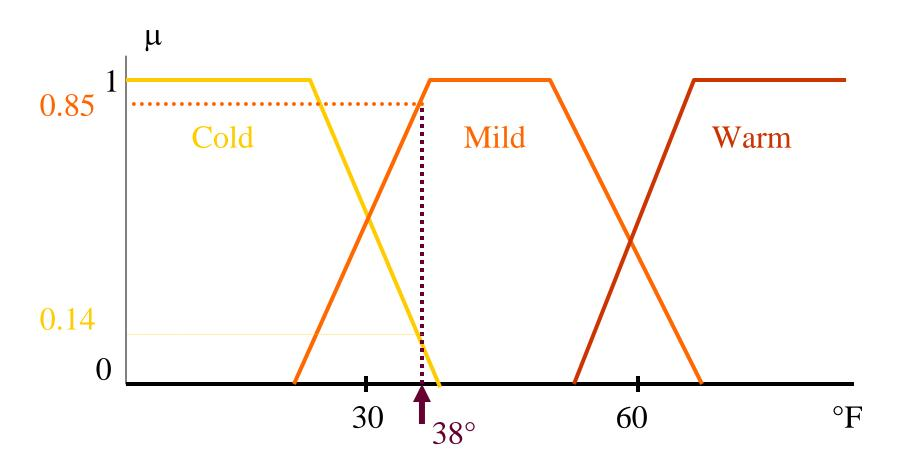


# **Fuzzy Sets**

# Membership Grade



### **Observation**



### Other representations of fuzzy sets

• A finite set of elements:

$$F = \mu_1/x_1 + \mu_2/x_2 + \dots \mu_n/x_n$$

+ means (Boolean) set union

• For example:

TALL = 
$$\{0/1.0, 0/1.2, 0/1.4, 0.2/1.6, 0.8/1.7, 1.0/1.8\}$$

### **Fuzzy set operators**

• Equality

$$A = B$$

$$\mu_{A}(x) = \mu_{B}(x)$$

for all  $x \in X$ 

• Complement

A'

$$\mu_{A'}(x) = 1 - \mu_{A}(x)$$

for all  $x \in X$ 

• Containment

$$A \subseteq B$$

$$\mu_{\mathsf{A}}(x) \leq \mu_{\mathsf{B}}(x)$$

for all  $x \in X$ 

• Union

 $A \cup B$ 

$$\mu_{A \cup B}(x) = \max(\mu_{A}(x), \mu_{B}(x))$$

for all  $x \in X$ 

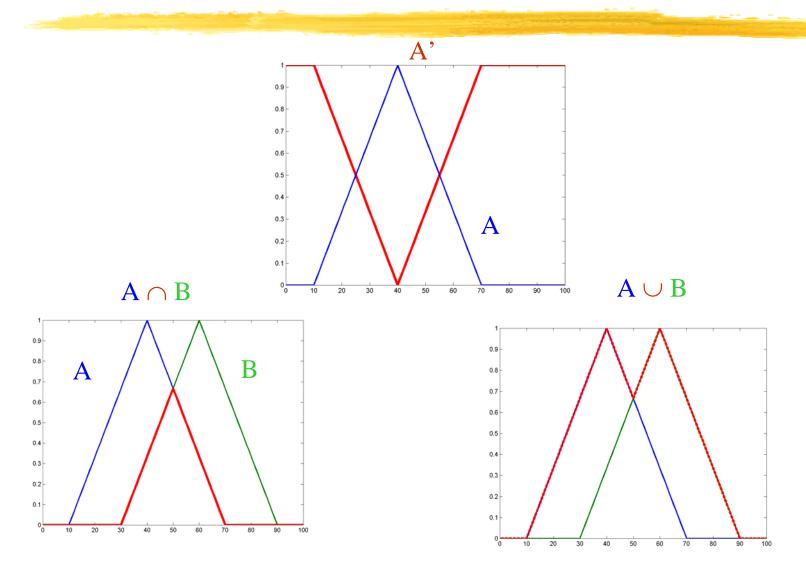
• Intersection

$$A \cap B$$

$$\mu_{A \cap B}(x) = min(\mu_{A}(x), \mu_{B}(x))$$

for all  $x \in X$ 

# **Example fuzzy set operations**



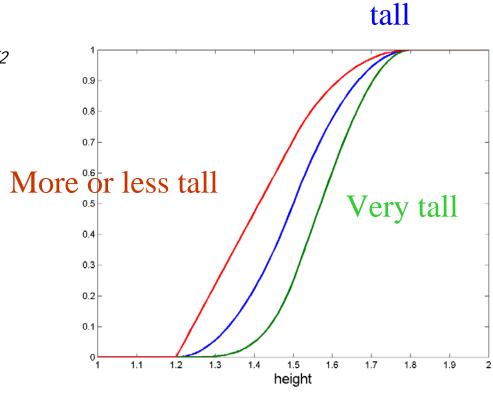
## **Linguistic Hedges**

 Modifying the meaning of a fuzzy set using hedges such as very, more or less, slightly, etc.

•  $Very F = F^2$ 

• More or less  $F = F^{1/2}$ 

• etc.



### **Fuzzy relations**

 A fuzzy relation for N sets is defined as an extension of the crisp relation to include the membership grade.

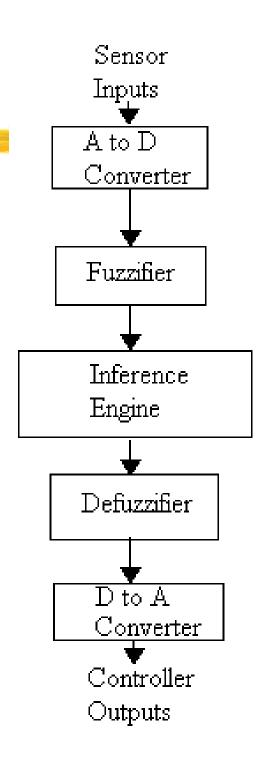
$$R = \{ \mu_R(x_1, x_2, \dots x_N) / (x_1, x_2, \dots x_N) \mid x_i \in X, i=1, \dots N \}$$

which associates the membership grade,  $\mu_R$ , of each tuple.

• E.g.

# **Fuzzy inference**

- Fuzzy logical operations
- Fuzzy rules
- Fuzzification
- Implication
- Aggregation
- Defuzzification



### **Fuzzy logical operations**

AND, OR, NOT, etc.

• NOT A = A' = 1 - 
$$\mu_A(x)$$

• A AND B = A 
$$\cap$$
 B = min( $\mu_A(x)$ ,  $\mu_B(x)$ )

• A **OR** B = A 
$$\cup$$
 B = max( $\mu_A(x)$ ,  $\mu_B(x)$ )

From the following truth tables it is seen that fuzzy logic is a **superset** of Boolean logic.

min(A,B)

| В | A and B |
|---|---------|
| 0 | 0       |
| 1 | 0       |
| 0 | 0       |
| 1 | 1       |
|   | 0       |

max(A,B)

| A | В | A or B |
|---|---|--------|
| 0 | 0 | 0      |
| 0 | 1 | 1      |
| 1 | 0 | 1      |
| 1 | 1 | 1      |
|   |   |        |

1-A

| A | not A |
|---|-------|
| 0 | 1     |
| 1 | 0     |
|   |       |
|   |       |

#### **If-Then Rules**

 Use fuzzy sets and fuzzy operators as the subjects and verbs of fuzzy logic to form rules.

#### if x is A then y is B

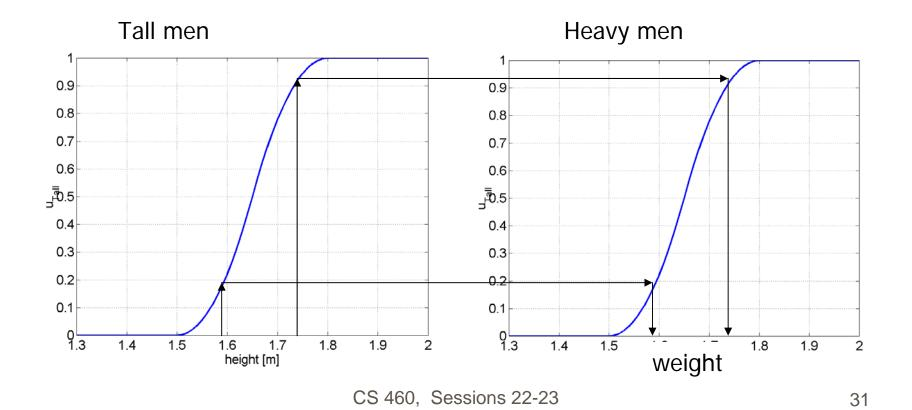
where A and B are linguistic terms defined by fuzzy sets on the sets X and Y respectively.

This reads

if 
$$x == A$$
 then  $y = B$ 

# **Example:**

IF height is Tall THEN weight is Heavy



#### **Example**

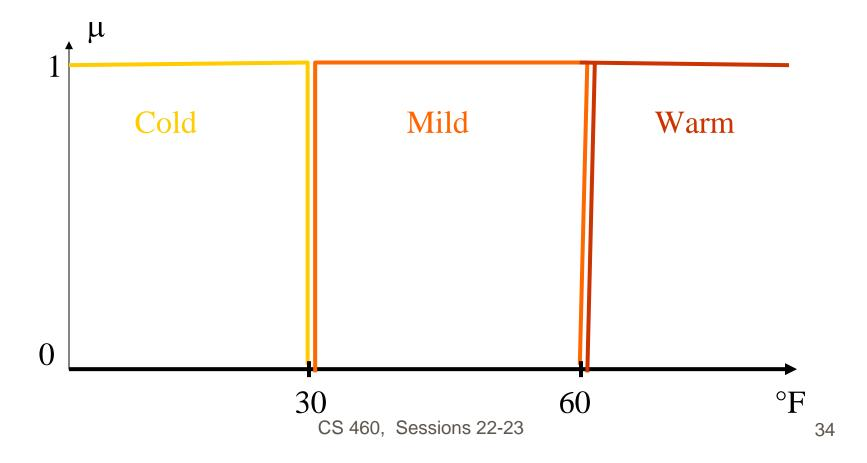
- If it is hot, turn on the air conditioner
  - Determine if the current temp. belongs to the hot fuzzy set
  - If so, then turn on the air conditioner until it goes to the warm fuzzy set

### **Evaluation of fuzzy rules**

- In Boolean logic: p ⇒ q
   if p is true then q is true
- In fuzzy logic:  $p \Rightarrow q$  if p is true to some degree then q is true to some degree.
  - 0.5p => 0.5q (partial premise implies partially)
- How?

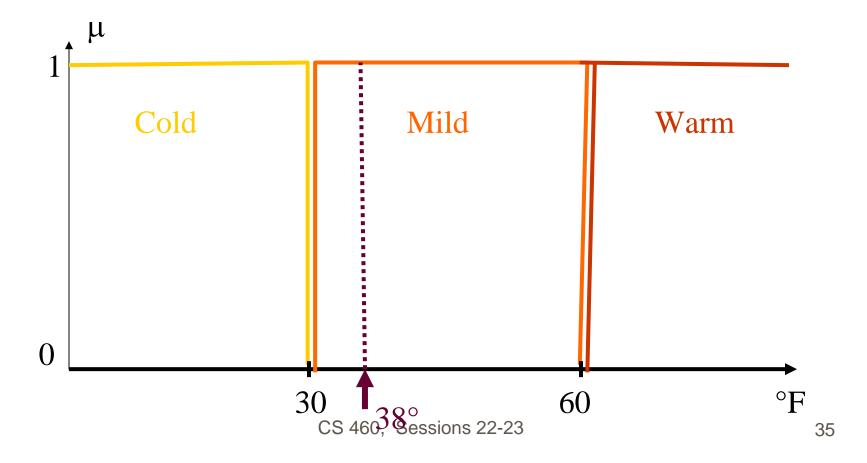
# **A Very Simple Example**

Fuzzification



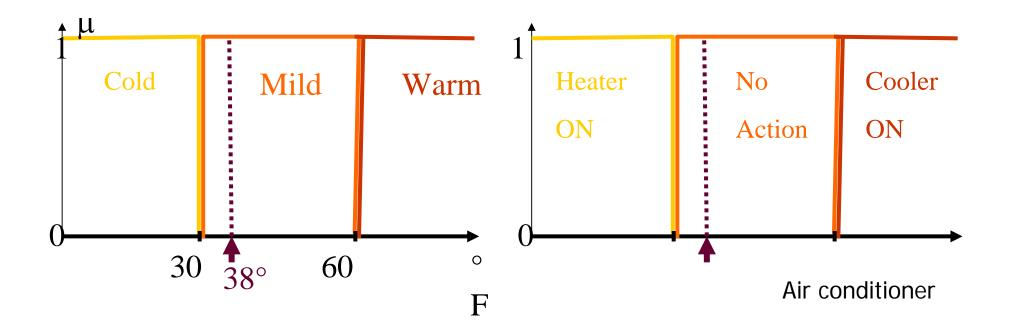
# **A Very Simple Example**

Inferencing



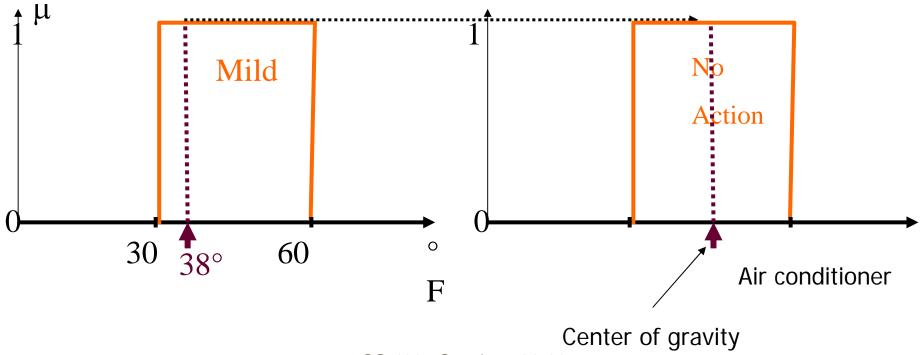
## **A Very Simple Example**

- Rule Evaluation
- If the temp. is mild, then no action



# **A Very Simple Example**

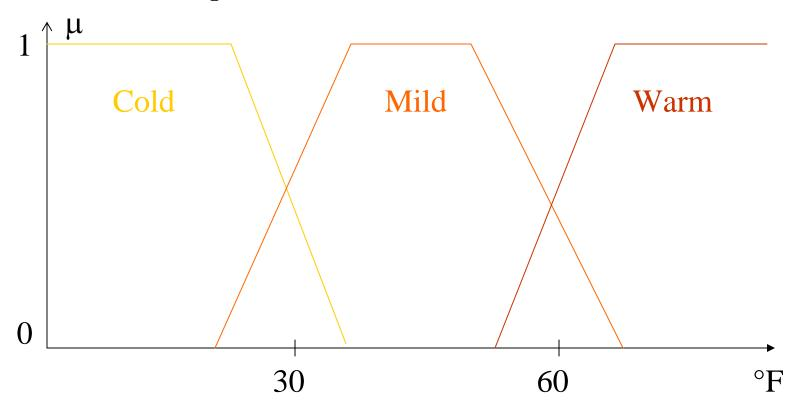
Rule Evaluation



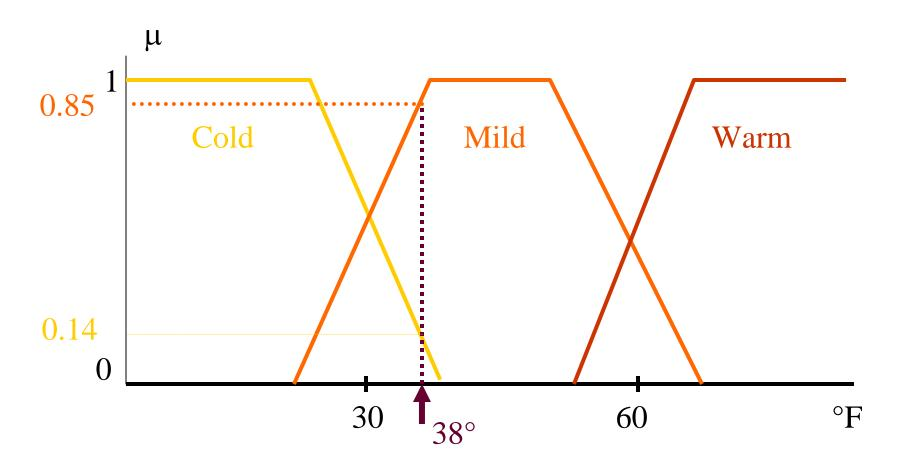
CS 460, Sessions 22-23

# **Full Example:**

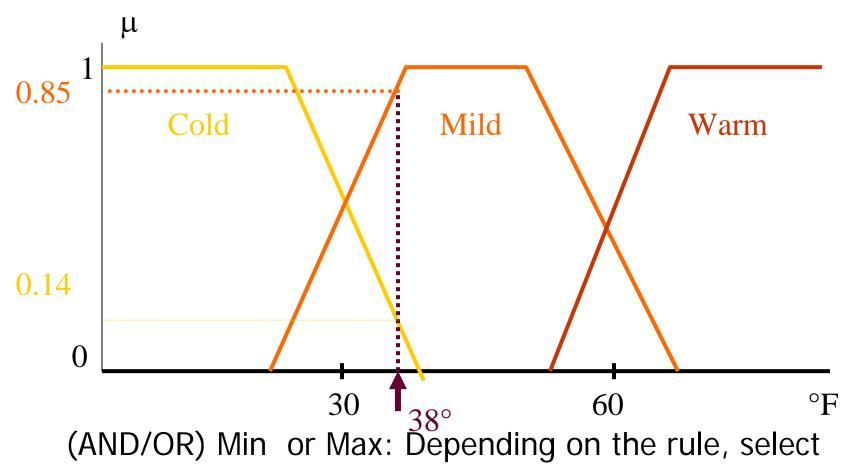
# Membership Grade



## **Fuzzification**

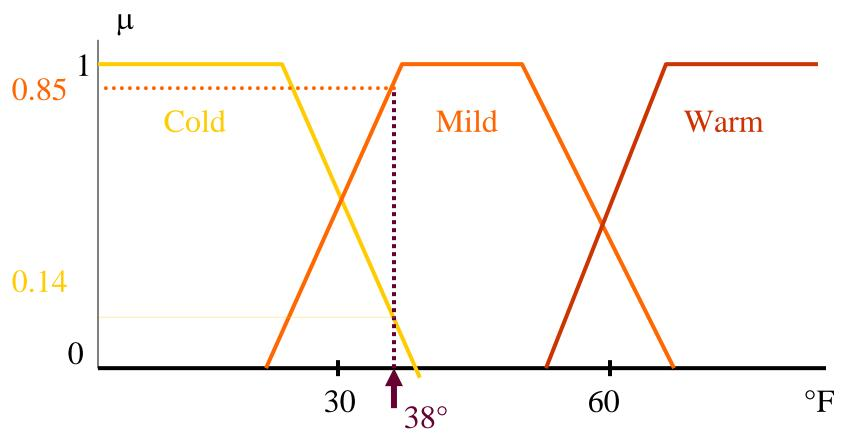


## **Set Operators: AND/OR**



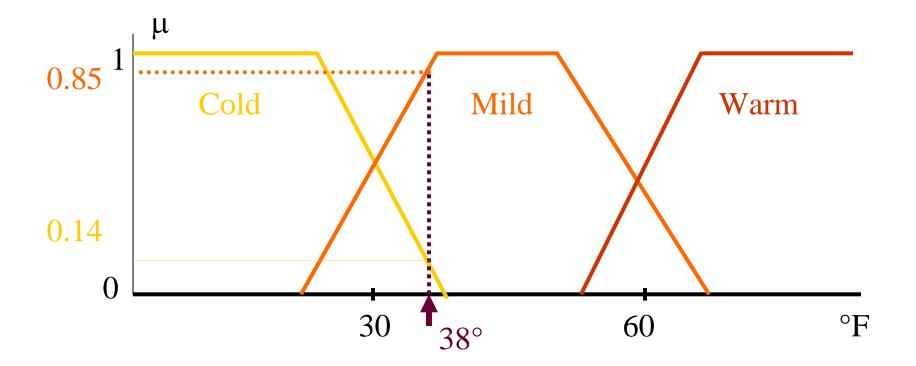
the value to decide the results of the rule

## **Set Operators: AND/OR**



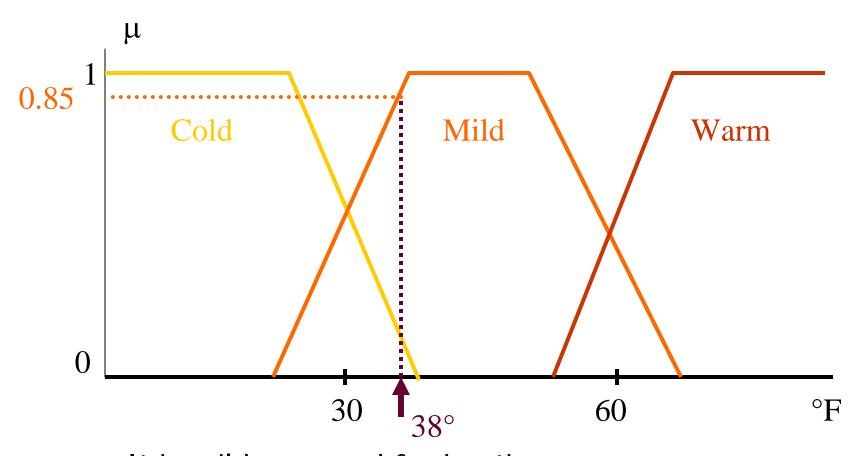
IF temp is Mild THEN No Action
This is a single itemorule of Norman applied

# **Set Operators: AND/OR**



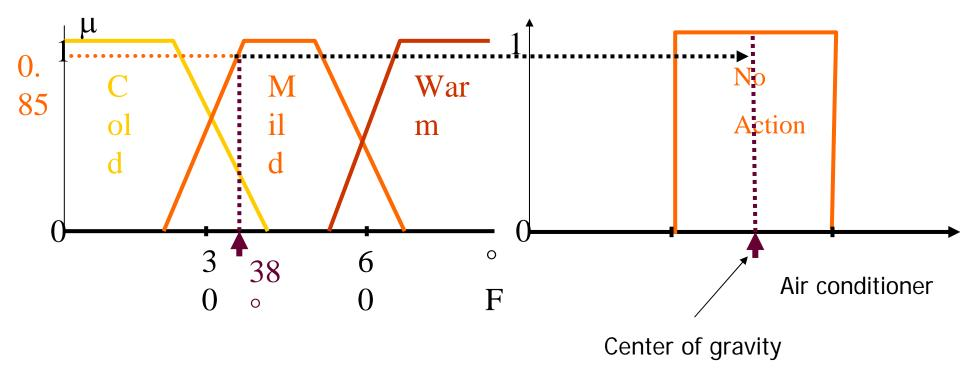
• If you have a sick kid at home and it is cold for him

# **Set Operators: Max value**



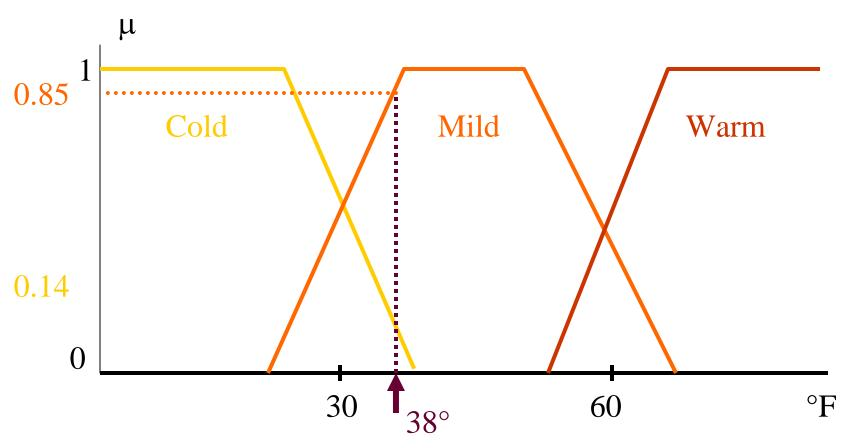
It is mild, no need for heating up CS 460, Sessions 22-23

# **Set Operators: Max value**



It is mild, no need for heating up CS 460, Sessions 22-23

### **Question**

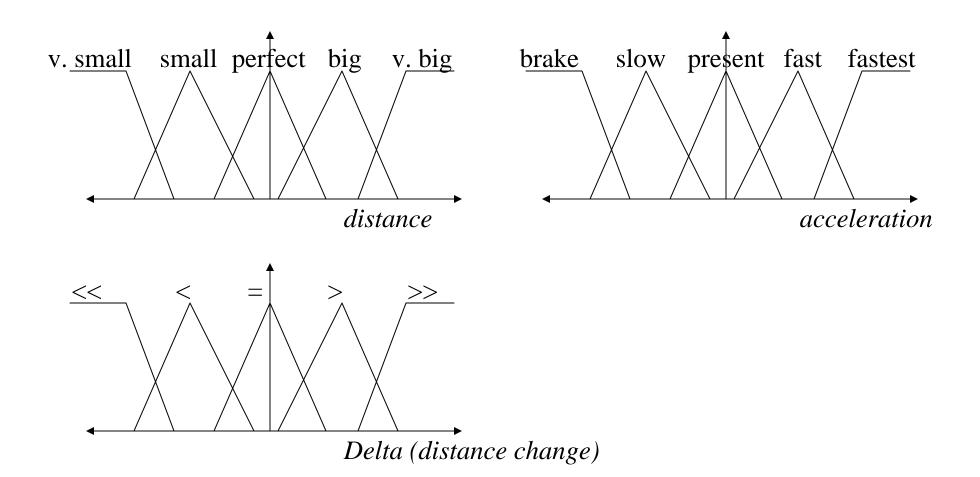


Give an example to make it depending on two inputs. CS 460, Sessions 22-23

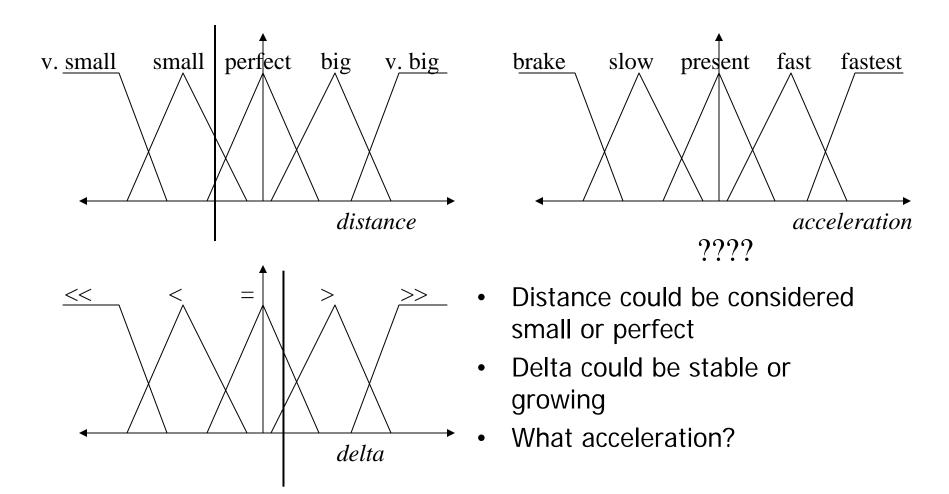
### **Fuzzy Rules**

- Example: "If our distance to the car in front is small, and the distance is decreasing slowly, then decelerate quite hard"
  - Fuzzy variables in blue
  - Fuzzy sets in red
- QUESTION: Given the distance and the change in the distance, what acceleration should we select?

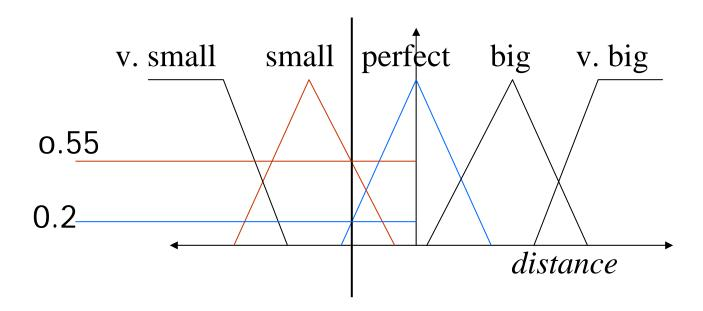
#### **Fuzzification: Set Definitions**



#### **Fuzzification: Instance**

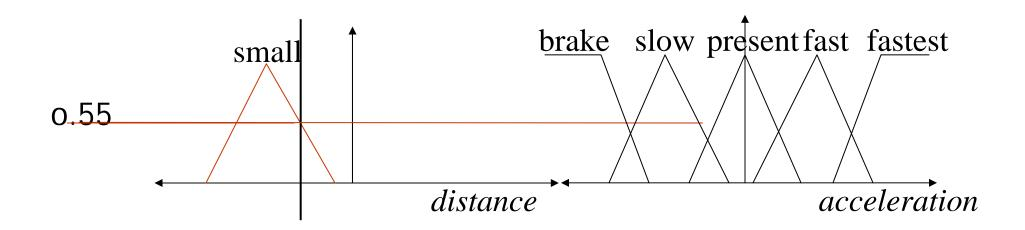


#### **Fuzzification: Instance**



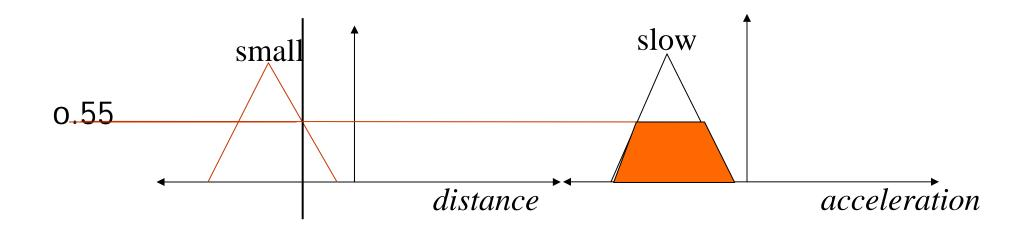
IF distance is Small THEN Slow Down

#### **Rule Evaluation**



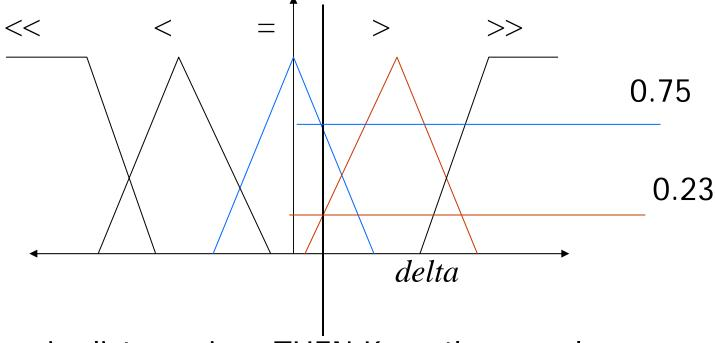
Distance is small, then you slow down. Question: What is the weight to slow down?

#### **Rule Evaluation**



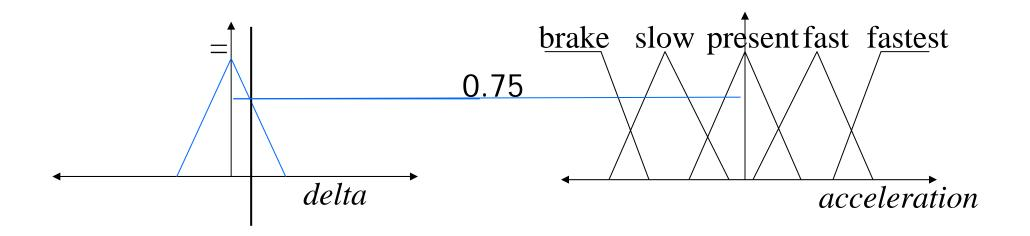
Distance is small, then you slow down.

#### **Fuzzification: Instance**



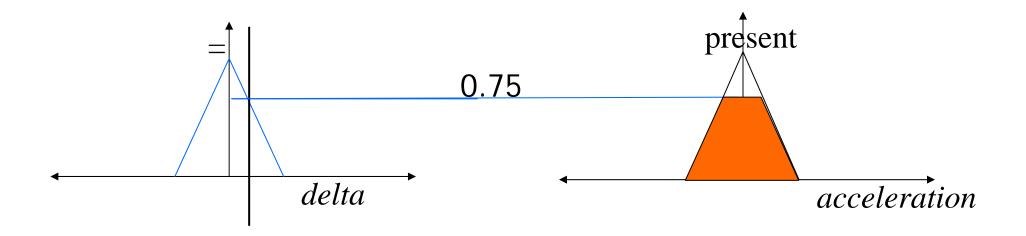
IF change in distance is = THEN Keep the speed

#### **Rule Evaluation**



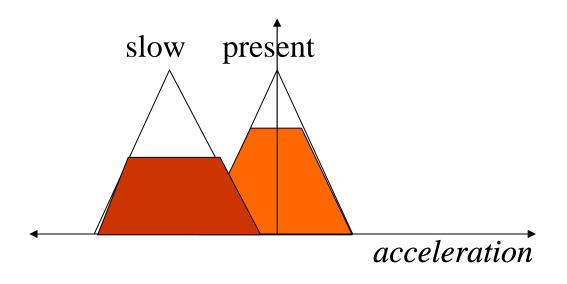
Distance is not growing, then keep present acceleration

#### **Rule Evaluation**



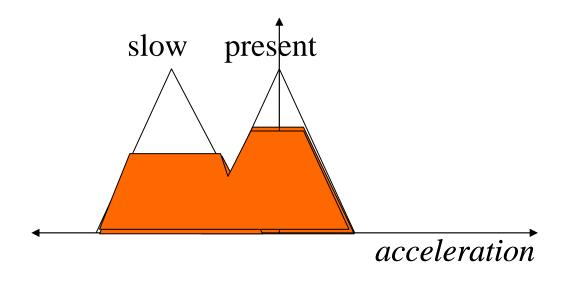
Distance is not growing, then keep present acceleration

# **Rule Aggregation**



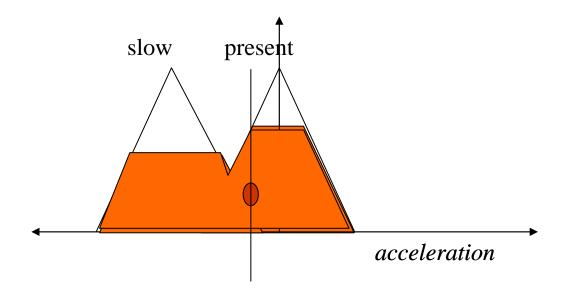
- From distance
- From delta (distance change)

## **Rule Aggregation**



So what should we do? Current acceleration or slow down?

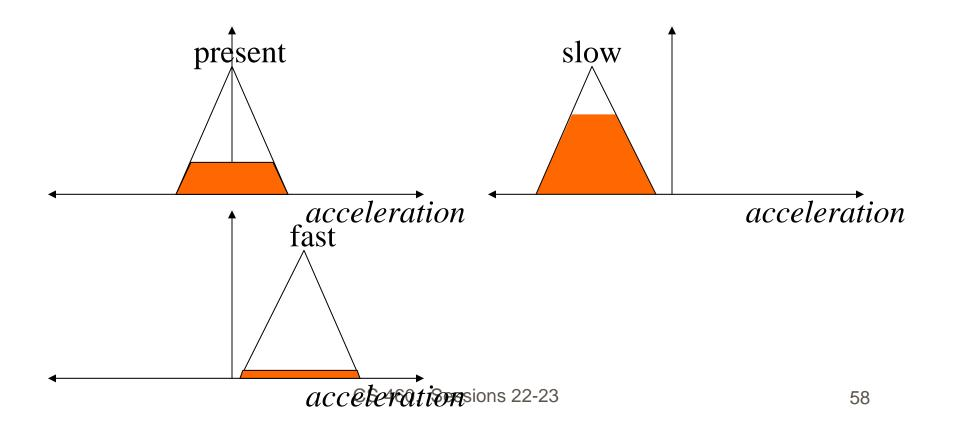
#### **Defuzzification**



So what should we do? Present acceleration or slow down?

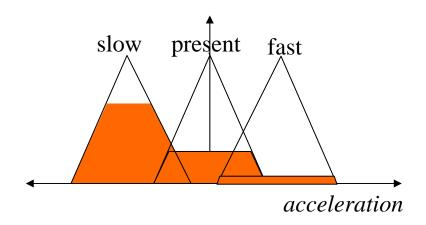
# **Rule Aggregation: Another case**

- Convert our belief into action
  - For each rule, clip action fuzzy set by belief in rule



# **Rule Aggregation: Another case**

- Convert our belief into action
  - For each rule, clip action fuzzy set by belief in rule



#### **Matching for Example**

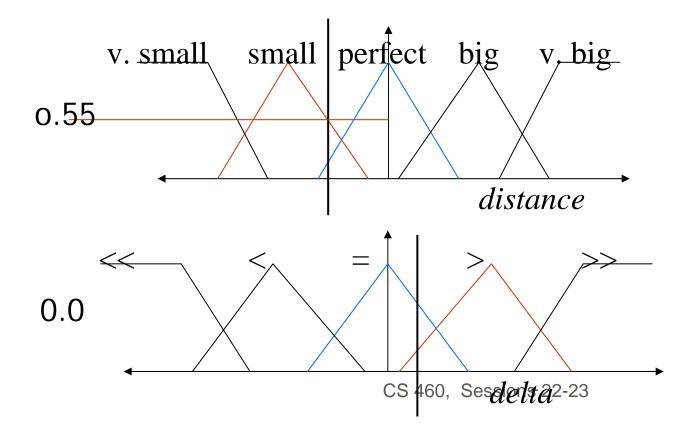
- Relevant rules are:
  - If distance is small and delta is growing, maintain speed
  - If distance is small and delta is stable, slow down
  - If distance is perfect and delta is growing, speed up
  - If distance is perfect and delta is stable, maintain speed

### **Matching for Example**

- For first rule, distance is small has 0.75 truth, and delta is growing has 0.3 truth
  - So the truth of the **and** is 0.3
- Other rule strengths are 0.6, 0.1 and 0.1

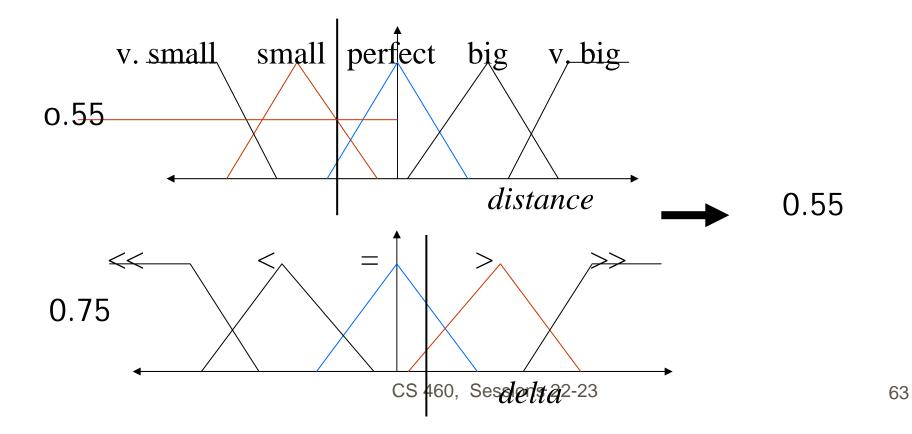
## **AND/OR Example**

IF Distance Small AND change in distance negative THEN high deceleration



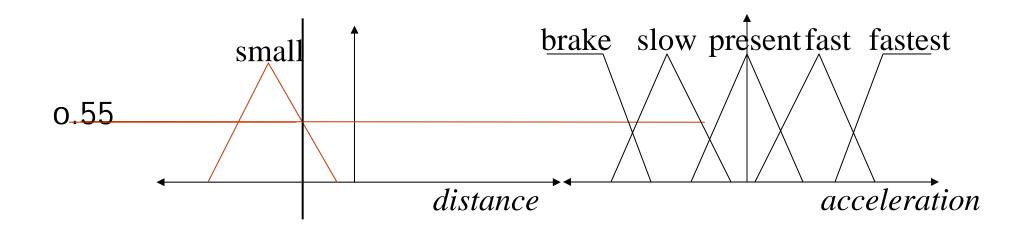
## **AND/OR Example**

IF Distance Small AND change in distance = THEN slow deceleration

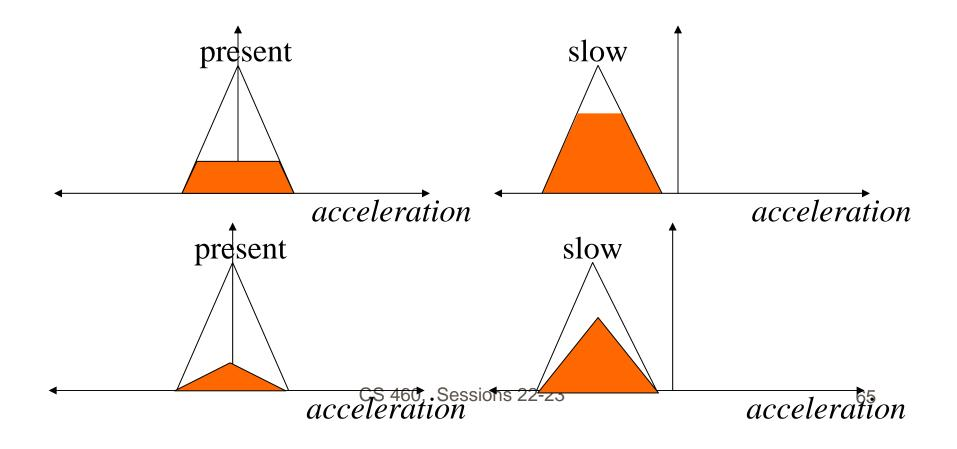


### **AND/OR Example**

IF Distance Small AND change in distance = THEN slow deceleration



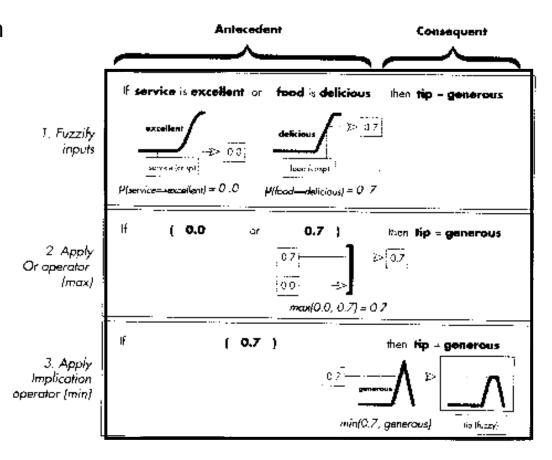
# Scaling vs. Clipping



## **Evaluation of fuzzy rules (cont'd)**

CS

- Apply implication function to the rule
- Most common way is to use min to "chop-off" the consequent (prod can be used to scale the consequent)



### **Summary: If-Then rules**

#### 1. Fuzzify inputs:

Determine the degree of membership for all terms in the premise.

If there is one term then this is the degree of support for the consequence.

### 2. Apply fuzzy operator:

If there are multiple parts, apply logical operators to determine the degree of support for the rule.

## **Summary: If-Then rules**

3. Apply implication method:

Use degree of support for rule to shape output fuzzy set of the consequence.

How do we then combine several rules?

#### Multiple rules

- We aggregate the outputs into a single fuzzy set which combines their decisions.
- The input to aggregation is the list of truncated fuzzy sets and the output is a single fuzzy set for each variable.
- Aggregation rules: max, sum, etc.
- As long as it is commutative then the order of rule exec is irrelevant.

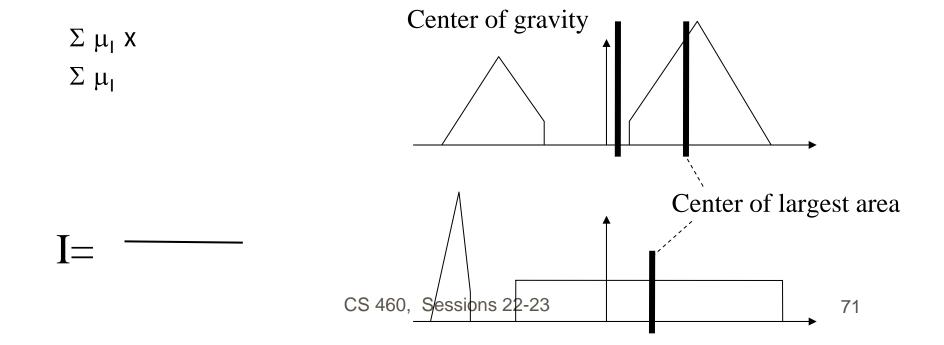
### max-min rule of composition

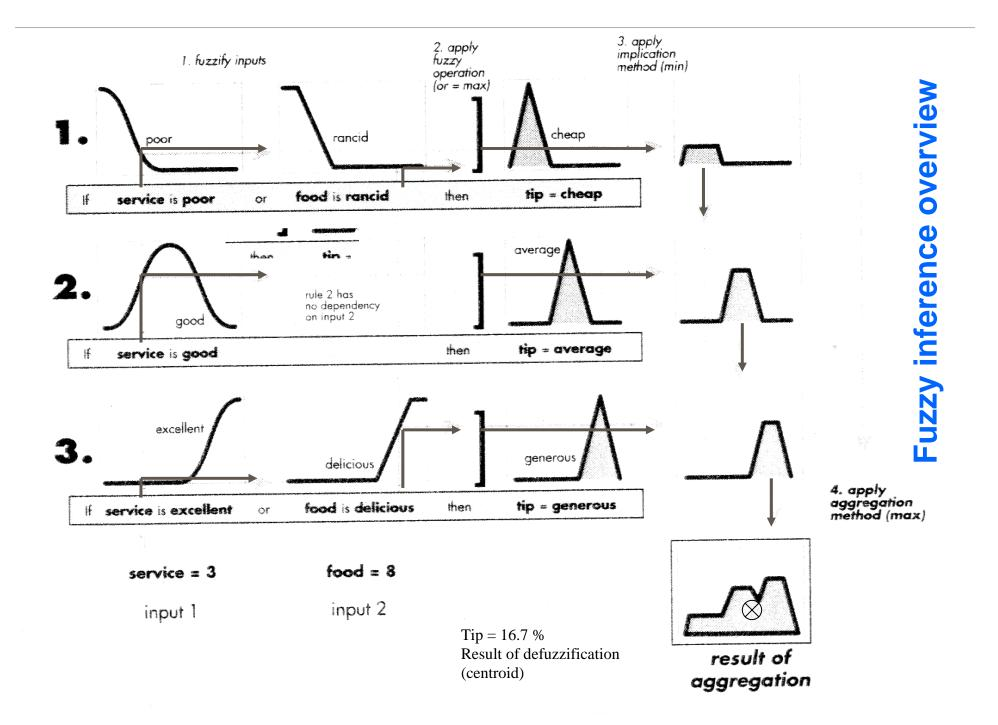
Given N observations E<sub>i</sub> over X and hypothesis H<sub>i</sub> over Y we have N rules:

```
if E_1 then H_1 if E_2 then H_2 if E_N then H_N • \mu_H = \max[\min(\mu_{E1}), \min(\mu_{E2}), \dots \min(\mu_{EN})]
```

### **Defuzzify the output**

- Take a fuzzy set and produce a single crisp number that represents the set.
- Practical when making a decision, taking an action etc.





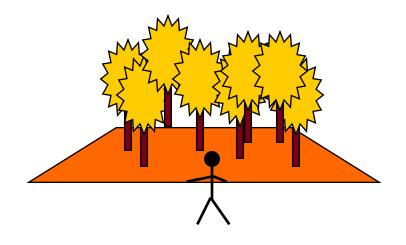
## **Limitations of fuzzy logic**

- How to determine the membership functions? Usually requires finetuning of parameters
- Defuzzification can produce undesired results

# **Fuzzy tools and shells**

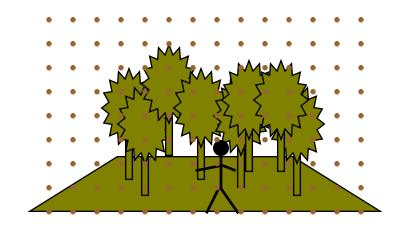
- Matlab's Fuzzy Toolbox
- FuzzyClips
- Etc.

 Stabilizer operates by attempting to identify the subject versus the background. Using this, we can determine whether it is the subject and/or background that is moving, or if it is the holder of the camcorder that is moving.

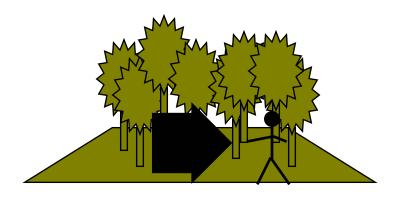





- One method is to use a set of input points in a grid and poll those points twice per second.
- Between pollings, the camcorder deduces which direction the objects have shifted....

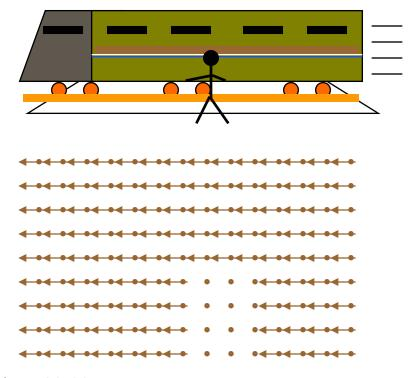


 If the subject moves, then the camcorder detects a shift among points in a localized region. If this region is somewhere in the lower center of the shot, then the chances that it is a subject-move is even greater.

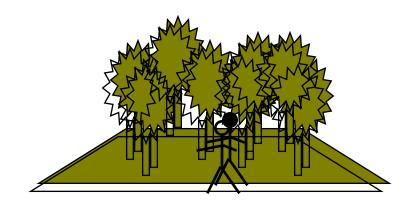





 However, if it appears that a significant amount of the screen is shifting yet a localized region is standing still, then the camcorder can deduce that the background is moving while the subject is not.



 If it appears that the entire picture has shifted and that there is no distinction of subject or background, the camcorder can identify this and deduce that the cameraholder's hand has shifted. The camcorder can then compensate for the shift.





- The fuzzy logic would work as follows:
  - Fuzzification: The fuzzy set could be: red, orange, yellow, ..., purple, black, and white. Each pixel is identified as having a degree of each of these colors based on the levels of red, green, and blue detected.
  - Inference: First layer of rules deduce where the shifts occur among single pixels. Second layer of rules clump together like shifts into shifted regions.
  - Composition: Based on the collected evidence, deduce overall shift of camcorder (slight up-down, slight left-right, ....)
  - Defuzzification: Translate the overall shift of camcorder into compensatory action (slight up-down: shift picture up 1 pixel...)